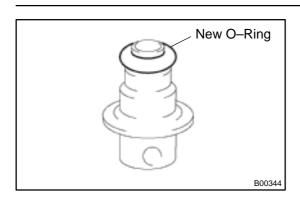
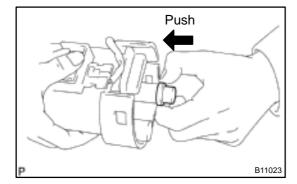
SF19I-01

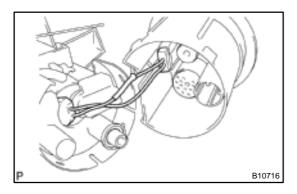


INSTALLATION

- 1. INSTALL FUEL PRESSURE REGULATOR
- (a) Install a new O-ring to the pressure regulator.

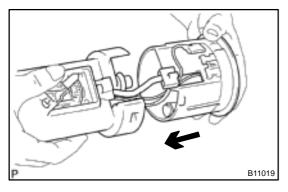


(b) Apply a light coat of gasoline to the O-ring, and push in the pressure regulator.

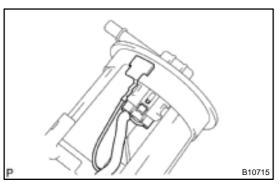


2. INSTALL FUEL SUCTION PLATE

(a) Connect the fuel pump connector.



(b) Install the fuel suction plate to the fuel filter and fuel pump assembly.



- (c) Connect the fuel sender gauge connector and ground plate.
- 3. INSTALL FUEL PUMP AND SENDER GAUGE AS-SEMBLY TO FUEL TANK (See page SF-14)

2000 MR2 (RM760U)

Author: Date: 664